


Life in the Great Barrier Reef

The INCREDIBLE Great Barrier Reef!

Let's learn about life under the sea with these AMAZING facts and photos!











Key Learning

- Know some marine animals that live in the Great Barrier Reef.
- Learn facts about marine animals.



Marine Biodiversity

- There is so much life in the GREAT BARRIER REEF!
- Marine biodiversity means all the different types of creatures that live in the world's oceans and seas.
- The world is covered with approximately 70% water.
- The amount of life in the oceans is HUGE.

Global Goals







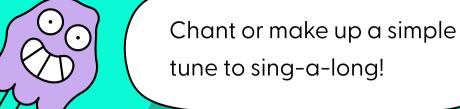








Sing-a-long



Down in the reef

Fish swim side by side,

Underwater turtles

On giant waves they ride.

Down in the reef
The coral bold and bright,
Blankets on the sea bed
Clams hide and close up tight.

Down in the reef
The coral it is shrinking,
Overfishing and pollution

What are the humans thinking?

Down in the reef
It's a special place to be,
So recycle all your plastic
Protect the planet for you and me!







Down in the Reef

In the Great Barrier Reef creatures come in all shapes and sizes!





Small to BIG




In the Great Barrier Reef creatures come in all shapes and sizes! From the very small to VERY LARGE.

Go outside and draw these creatures with chalk. Draw them in size order!

Whale Shark













Stout infantfish

The smallest fish in the Great Barreir Reef! It's only 7 millimeters long.



Whale shark

The largest marine creature can grow up to 12 metres long!



Puffer Fish

They blow up their bodies to look larger than they actually are -HOW COOL IS THAT!



Watch Out!



Here are some of the DEADLIEST creatures in the Great Barrier Reef - EEK!!



Box Jellyfish

Their venom is one of the deadliest in the whole world!
They are also known as sea wasps because of their powerful sting!



Blue Ringed Octopus

These beautiful creatures have bold, blue and coloured rings.
These rings are a warning to STAY AWAY!



Stone Fish

These lumpy fish sit on the bottom of the ocean floor. They can totally camouflage! They are very dangerous with deadly venom.



Hide and Seek Time

=

Coral reef makes AWESOME hiding places for marine life. What can you see hiding in the coral?



Can you pretend to be these creatures? Go outside and play hide and seek!



When they don't want to be found they put pieces of coral on top of their bodies - SO CLEVER!

Mantis Shrimp have MASSIVE claws that they use to protect themselves!

Every night **Parrot Fish** spit out mucus from their mouths which covers their entire body - YUK!

egrund

Seriously Strange

Get ready to meet these strange and completely wonderful creatures!

Is it a piece of seaweed? NO! It's a **Leafy Sea Dragon**! Their amazing bodies are designed to blend in with the seaweed - SO COOL! It's not a Christmas tree- it's just a Christmas tree worm! These awesome creatures come in many colours, Can you make a Leafy Sea Dragon orange, yellow, blue and white! using real leaves and playdough?

Creature Images



Make a Coral Reef

Use mixed media to make a shoe box coral reef!





Hessian fabric











Gather the bits of materials that you need.



Glue the blue tissue paper around the box.

Stick down hessian fabric to the bottom of the box. Cut out rocks out of brown felt.



Cut swirly shapes out of felt and stick on the blue tissue paper. Twist pipe cleaners and push into the hessian.





Make an Ocean Instrument!




Make your own ocean melodies by making an ocean instrument!











Find a stick with 2 or 3 branches.




Wrap a short piece of string around each branch.



Thread dried pasta, buttons or foil milk bottle tops onto the string.




Swing it and bash it to make an ocean melody!









Coral Reef Nature Art

Use nature to make a colourful coral picture!











Blue paper




Collect 4 sticks to use as a picture frame.



Gather colourful leaves, flowers and stones.



Start creating your image. Use leaves and flowers to create your coral. Take a photograph of your creation.



13


Outside activity

Mini-Raft Making

Outside activity


Build a raft that can float on the water!






Gather sticks, leaves and string to create your raft!





Cut the sticks to equal length.

Tie the sticks together at the top and bottom by twisting the string around each stick and pulling it tight. Tie knots at the end to secure it.



Push a leaf into the sticks - this is your sail!

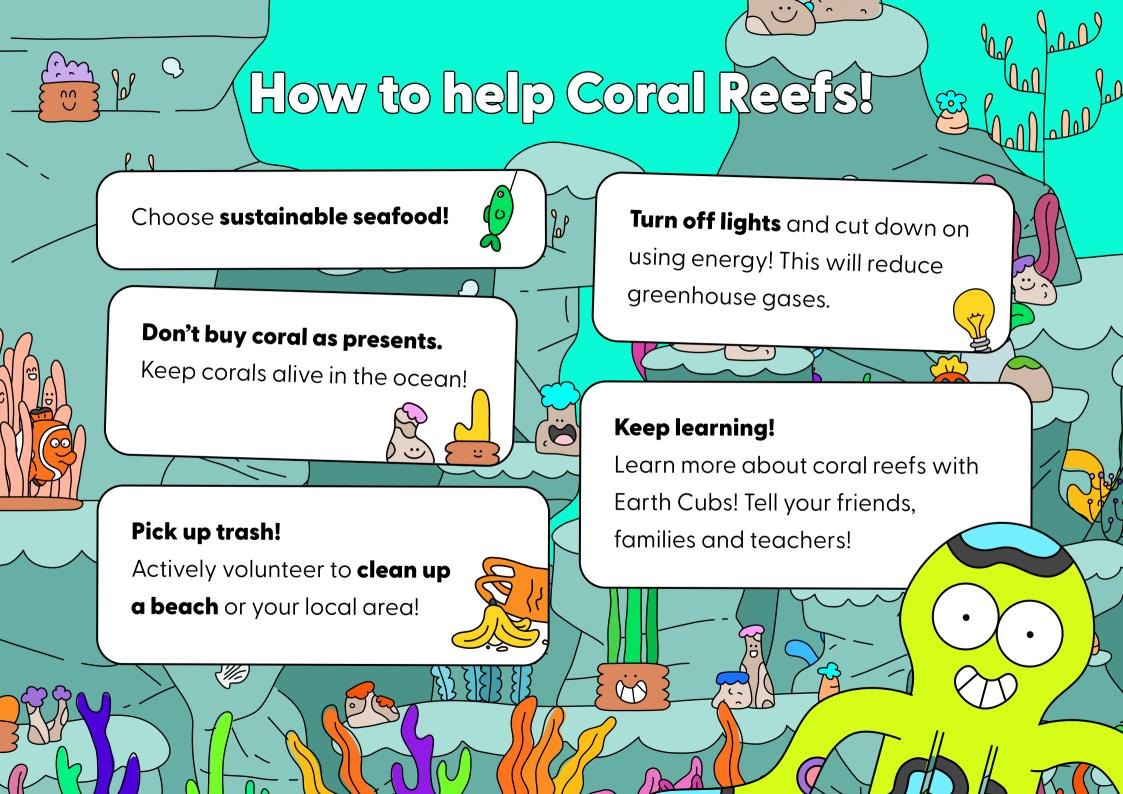



Test your raft! Have a raft race with your friend!















© Earth Cubs. All rights reserved.

Play the FREE Earth Cubs app!





